

Engineering, Operations & Technology Enterprise Technology Strategy



Prognosis: A New Fleet Management Strategy

Leo Christodoulou Enterprise Technology Strategy October 15, 2013

BOEING is a trademark of Boeing Management Company. Copyright © 2013 Boeing. All rights reserved.

Acknowledgements

Engineering, Operations & Technology | Enterprise Technology Strategy

Organizing Committee

DARPA

AFRL NAVAIR


DARPA teams on Prognosis **GE Northrop Grumman** (Will use Structural Integrity Prognosis System (SIPS) as an example) **Pratt and Whitney**

The Boeing Company

Premise of Prognosis

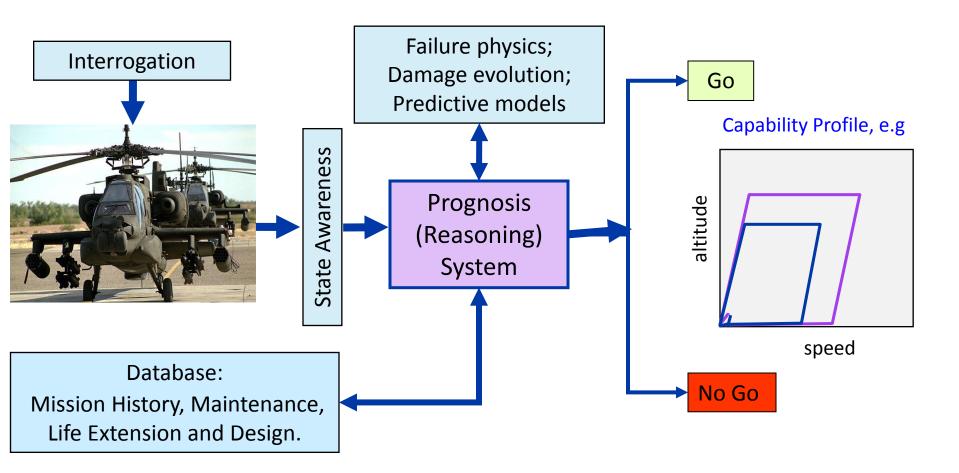
Engineering, Operations & Technology | Enterprise Technology Strategy

- 1. Operational advantage can be derived from the ability to predict the future performance of individual platforms.
- 2. System capability/performance (and ultimate failure) is predictable.
- Individual platforms can be robustly and adaptively deployed based on their current and future capability state:
 - a. specific assets assigned to specific missions.
 - b. mission profiles changed to remain with capability profile and still achieve desired result.
- 4. There is a value proposition for all stakeholders.



The Prognosis Vision

Engineering, Operations & Technology | Enterprise Technology Strategy



Objective: Translate Knowledge and Information Richness to Physical Capability

Interrogation and State Awareness

Engineering, Operations & Technology | Enterprise Technology Strategy



Conceptual:

- Not inspection
- Data management

Practical:

- Local (embedded/in-situ) or global information
- Multi-spectral, -spatial, temporal
- May require external perturbation or pre-defined maneuver(s)
- Benchmarked (initially and subsequently?)
- MAY demand inspection (last resort)

Computational:

- Feature extraction
- Dimensionality reduction
- Reliable error estimation

Existing Database (History and Past Missions)

Engineering, Operations & Technology | Enterprise Technology Strategy



DO REALLY use past mission history.

• Identify salient features of every mission.

DO take into account knowledge of the system behavior.

• Track trends.

DO take into account maintenance history.

Exploit expert knowledge.

Leverage previous efforts.

Exploit IT revolution.

Damage Evolution

Engineering, Operations & Technology | Enterprise Technology Strategy

Failure physics, damage evolution, predictive models



Use knowledge of applicable physics.

Invoke and exploit coupled and interacting mechanisms.

Use multiple failure models.

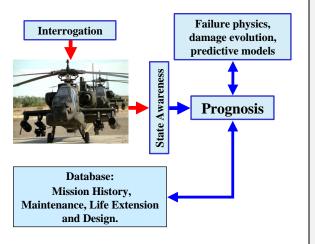
Physics-based and data-driven models will evolve allow for updates.

Reduced (locally) and full (centrally) order models as necessary .

Sensors (including humans!) can modulate and inform model predictions.

Prognosis (Reasoning) System

Engineering, Operations & Technology | Enterprise Technology Strategy



Integrates of all elements, system knowledge and logic

Predicts capability (not just status)

Provides multiple decision makers the required information (operator,/local commander, theatre director/enterprise director, maintenance, etc.)

Provides confidence levels on predictions

Employs sophisticated and evolving "reasoners"

Conveys pertinent information for easy assimilation

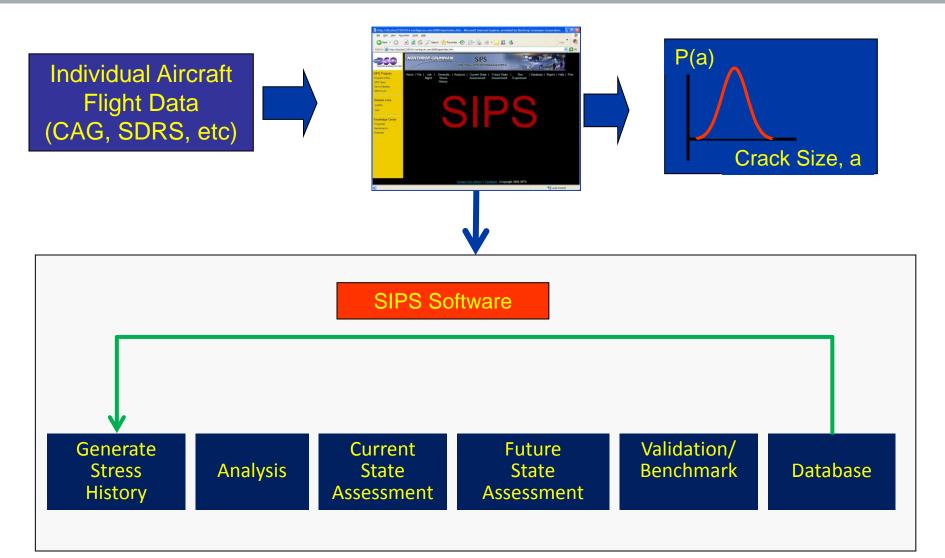
Relies on local and rapid e.g. onboard (reduced) response and more complete at control center system models

Benchmarked at convenient times and locations

Based on open and modular architecture

Prognosis Concept as Implemented by SIPS


Engineering, Operations & Technology | Enterprise Technology Strategy

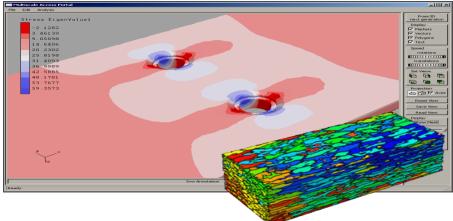


Technical Challenges and Breakthroughs

Engineering, Operations & Technology | Enterprise Technology Strategy

EA-6B outer wing panel bolt hole





Capturing local stress state based on flight loads

Transmitting that stress state to local discontinuities (fastener holes)

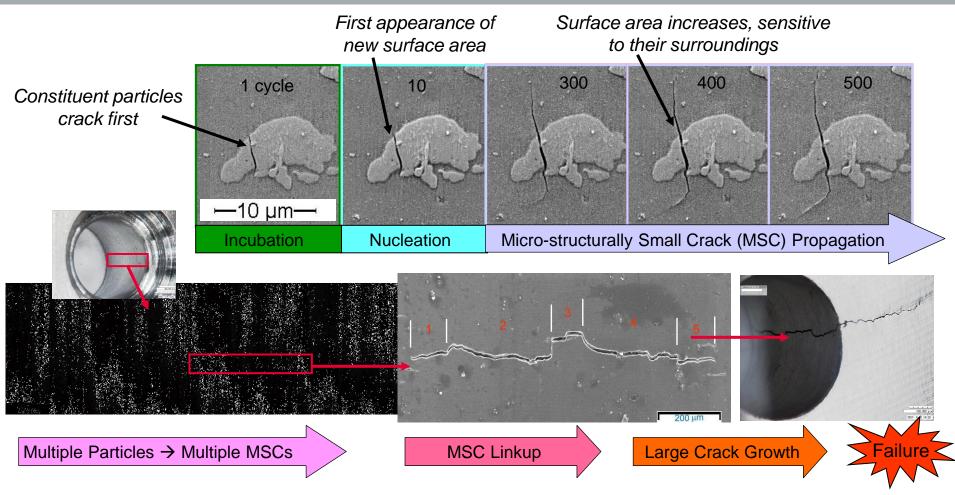
Predicting nucleation and growth of cracks

Exploiting Baysean approaches

Credit & Source: Northrop Grumman DARPA SIPS team. Previously approved for public release

SIPS Models Capture Crack Physics From Initial State to Failure Credit & Source: Northrop Grumman DARPA SIPS team. Previously approved for public release





The incubation and nucleation periods provide the crack size distribution function for the start of small crack analyses

* Typical images from multiple samples

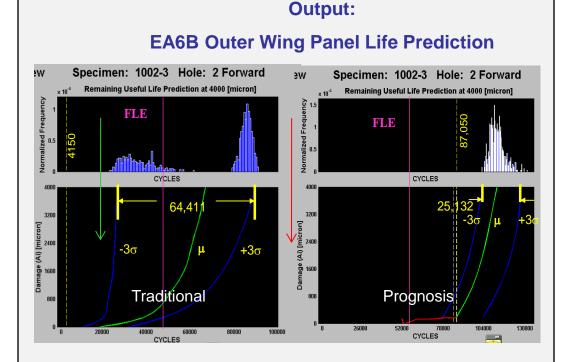
SIPS Prognosis System Output

Engineering, Operations & Technology | Enterprise Technology Strategy

Prognosis system output provides a probabilistic prediction of future state

Note: Also predicts early damage states

Credit & Source: Northrop Grumman DARPA SIPS team. Previously approved for public release



- Approximately 3-fold reduction on the uncertainty of the prediction
- •Extends life expectancy from ~47,000 cycles to 87,000 cycles with no increase in risk
- •SIPS verified by an 18 month flight test program on a P-3 Navy aircraft

There Could be Millions of Reasons for not Proceeding...

Engineering, Operations & Technology | Enterprise Technology Strategy

The New York Times

"The machine which will really fly might be evolved by the combined and continuous efforts of mathematicians and mechanics in from one million to ten million years"

October 9, 1903

"We started assembly today" Orville Wright's Diary October 9, 1903

